


RULES


To play 'Dobble - Welsh Edition' divide cards equally. (As this version is smaller than the original, this game is best played as a **2 player game**.) To begin, reveal one card from the deck. Players must then turn their first card from their deck and see if there is a matching symbol. Whoever spots the first symbol in common on both cards claims the first card. Their card is then placed down and the search for the next symbol in common continues. Players must say the name of the object out loud in order to proceed. Whoever has collected the most cards when the deck runs out, wins!















































































































Teachers preparation instructions:

Level: Easy

Prep Time: 20 mins approx.

- Print the card pages double sided so that each card will have the logo on the back. (Standard A4 size in colour)
- Laminate the cards and cut out.
- Ask questions prior to the activity to see what they know about Wales.
- Before playing the game, read through the vocabulary list as a class and allow the students to spend about 10 minutes revising the vocabulary.
- (Optional) place the cards in a small box and print out the first page of the document to stick on the lid of the box and insert the rules inside.